

Product manual

Metallic Panel

CONTENTS

1. **DESCRIPTION**

2. TECHNICAL DATA AND DIMENSIONAL DRAWINGS

- 2.1. Technical Data
- 2.2. Dimensions 12 key Keypad Front Mounting
- 2.3. Dimensions 16 key Keypad Front Mounting
- 2.4. Dimensions 12 key Keypad Rear Mounting
- 2.5. Dimensions 16 key Keypad Rear Mounting
- 2.6. Circuit Diagram

3. ORDER NUMBERS

3.1. Lettering

4. PACKAGING

5. QUALIFICATION TESTS

- 5.1. IP Protection Class
- 5.2. IK Protection Class

Changes that contribute to technical improvement are subject to alternations							
Page	Production date:	Produced by:	Modification date:	Modified by:	Modification No.	Data sheet No.	Index
1 of 8	24.08.2006	Weisenberger			9273	105.9517	



1 Description

Due to the combined construction of a tactile membrane keypad with metallic surface, the keypad is protected against vandalism and also shows an excellent tactile feedback. The stainless steel surface is laser lettered. In addition to the standard lettering, customized lettering and symbols are available on request.

2 Technical Data and Dimensional Drawings

2.1 Technical Data

Electrical Data		
Contacts Material		Silver + Carbon
Switching Voltage max.	(V AC/DC)	30/42
Switching Voltage min.	(mV AC/DC)	20
Switching Current max.	(mA)	50
Switching Current min.	(mA)	1
Lifetime electrical	(mill.)	> 1
Rated Breaking Capacity	(W)	0,6
Trace Resistance per cm (Width 0,7 mm, Thickness 10 µm)	(Ω)	max. 1
Dielectric Strength	(V)	500
Insulation Resistance (DIN42115)	$(M\Omega)$	> 100
Duration of Bounce (DIN 42115)	(ms)	typ. < 5

Mechanical Data		
Actuating Force	(N)	3
Actuating Travel	(mm)	0.45
IP-Protection Class Front Side/Contact Area	(IP)	40/65
IK-Protection Class (DIN EN 50102)	(IK)	IK 07
Lifetime mechanical	(mill.)	> 2

Changes that contribute to technical improvement are subject to alternations							
Page	Production date:	Produced by:	Modification date:	Modified by:	Modification No.	Data sheet No.	Index
2 of 8	24.08.2006	Weisenberger			9273	105.9517	



Climatical Data		
Operating Temperature	(°C)	-25 to +85
Storage Temperature	(°C)	-40 to +85

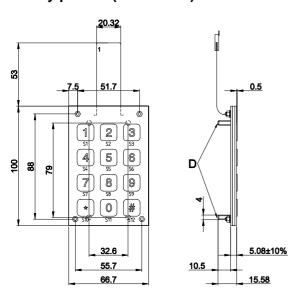
<u>Material</u>	
Front Panel	Stainless Steel with welding bolts
Keys	Stainless Steel
Supporting Plate	Stainless Steel or Aluminum

	Changes that contribute to technical improvement are subject to alternations						
Page	Production date:	Produced by:	Modification date:	Modified by:	Modification No.	Data sheet No.	Index
3 of 8	24.08.2006	Weisenberger			9273	105.9517	



2.2 Dimensions 12 key Keypad Front Mounting

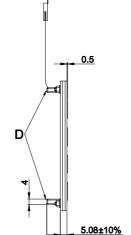
12 key points (67.2x100.5)



2.3 Dimensions 16 Key Keypad Front Mounting

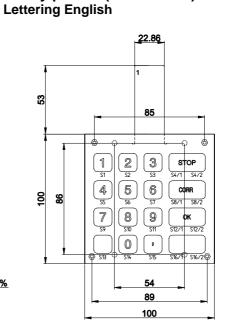
16 key points (100.5x100.5) Lettering German

22.86 23 2 3 ABBRUCH 5 6 9 88 8 9 BESTATIGUNG S12/1 S12/2 0 9 89 100

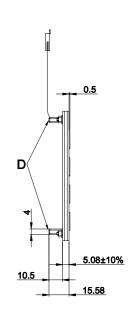


15.58

10.5



16 key points (100.5x100.5)



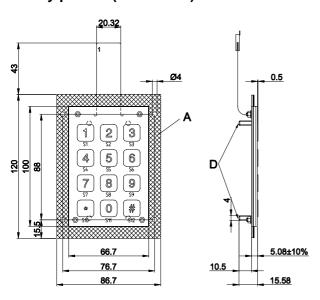
- A Mounting Frame
- D Self-clinching studs M4x12

Changes that contribute to technical improvement are subject to alternations							
Page	Production date:	Produced by:	Modification date:	Modified by:	Modification No.	Data sheet No.	Index
4 of 8	24.08.2006	Weisenberger			9273	105.9517	



2.4 Dimensions 12 key Keypad Rear Mounting

12 key points (67.2x100.5)



2.5 Dimensions 16 key Keypad Rear Mounting

16 key points (100.5x100.5) 16 key points (100.5x100.5) **Lettering German** Lettering English 0.5 3 2 2 3 ABBRUCH 5 6 6 5 CORR 8 2 2 (8.) 9 BESTÄTIGUN 8) 9 0 5.08±10% 100 5.08±10% 100 110 110 120 120 15.58

A Mounting Frame

D Self-clinching studs M4x12

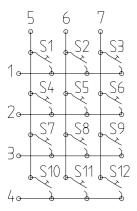
	Changes that contribute to technical improvement are subject to alternations						
Page	Production date:	Produced by:	Modification date:	Modified by:	Modification No.	Data sheet No.	Index
5 of 8	24.08.2006	Weisenberger			9273	105.9517	
	•				•		

Print date: 24.08.06 16:12

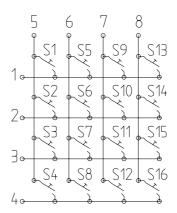


2.6 Circuit Diagram

12 key Keypad



16 key Keypad



3 Order Number

	12 key Keypad	16 key Keypad
Mounting Dimensions (n	nm) 67.2x100.5	100.5x100.5
Lettering German		
Front Mounting	1041.3500	1041.3000
Rear Mounting	1041.6500	1041.6000
Lettering English		
Front Mounting		1041.3100
Rear Mounting		1041 6100

3.1 Lettering

The lettering showed in the images under 2.2 to 2.5 is standard. Customized versions, lettering or colours of the actuators are available on request.

Changes that contribute to technical improvement are subject to alternations							
Page	Production date:	Produced by:	Modification date:	Modified by:	Modification No.	Data sheet No.	Index
6 of 8	24.08.2006	Weisenberger			9273	105.9517	



4 Packaging

12 key Keypad	5	Reusable packaging
16 key Keypad	5	Reusable packaging



Changes that contribute to technical improvement are subject to alternations								
Page	Production date:	Produced by:	Modification date:	Modified by:	Modification No.	Data sheet No.	Index	
7 of 8	24.08.2006	Weisenberger			9273	105.9517		



5 Qualification Tests

5.1 IP Protection Class

IP Protection Class IEC/DIN/EN/ 60529	Front Side	IP 40	
IP Protection Class IEC/Din/EN/ 60329	Contact Area	IP 65	

5.2 IK Protection Class

Test carried out centrically

IK Protection Class DIN EN 50102	IK 07
----------------------------------	-------

Test carried out with free fall hammer of steel.

Changes that contribute to technical improvement are subject to alternations								
Page	Production date:	Produced by:	Modification date:	Modified by:	Modification No.	Data sheet No.	Index	
8 of 8	24.08.2006	Weisenberger			9273	105.9517		