

SPECIFICATION

Part No. : **CGGP.25.4.E.02**

Description : GPS/GLONASS/GALILEO Dual-Band Patch

Antenna 25*25*4mm

Features : Dual-band GNSS Operation

1575.42MHz and 1602MHz Resonance

25*25*4mm

Pin type Ceramic Patch Antenna

Automotive TS16949 Production and Quality

Approved

RoHS compliant





1. Introduction

The CGGP.25.4.E.02 is a 25*25*4 mm embedded ceramic GPS/GLONASS/GALILEO Patch antenna. It features a double resonance design at GPS/GALILEO and GLONASS bands, 1575.42 MHz and 1602 MHz respectively. This antenna has been tuned for a center position on a 70mm *70mm ground plane. Return loss is -28 dB at 1575.42MHz and -22 dB at GLONASS. Overall the antenna has greater than 60% efficiency. For further optimization to customer specific device environments where positioning is off center or a different ground-plane size, custom tuned patch antennas can be supplied.



2. Specification

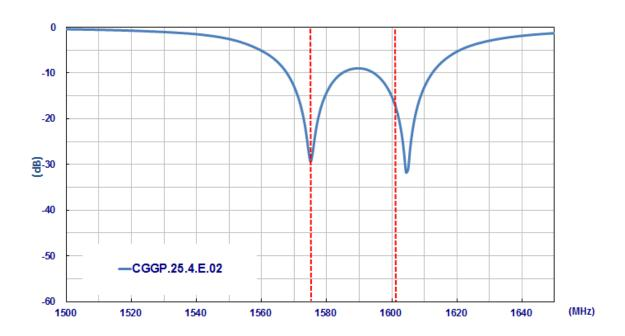
ELECTRICAL		
Application Bands	GPS/GALILEO	GLONASS
Operation Frequency	1575.42 ±1.023MHz	1602±5MHz
VSWR	1.8 max	
Efficiency	88.02%	88.63%
Peak Gain	5.39dBi	5.46dBi
Axial Ratio	~10	~9
Polarization	Linear	
Impedance	50 ohms	
MECHANICAL		
Ceramic Dimension	25 x 25 x 4 mm	
Pin Diameter	Ф 0.9 mm	
Pin Length	1.7mm	
Weight	9.5g	
ENVIRONMENTAL		
Operation Temperature	-40°C to 105°C	
Humidity	Non-condensing 65°C 95% RH	

^{*} Antenna properties were measured with the antenna mounted on 70*70mm Ground Plane Taoglas Part# CGGPD.25.H

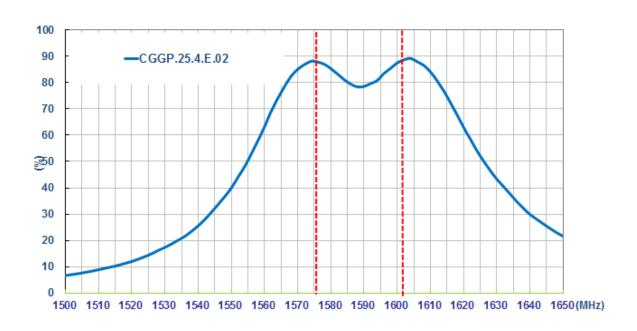


3. Antenna Characteristics

3.1 Return Loss

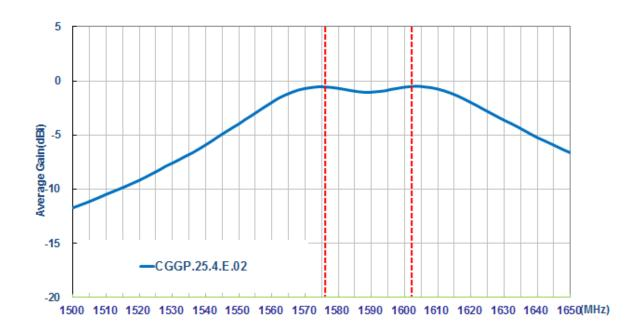


3.2 Efficiency





3.3 Average Gain




3.4 Peak Gain



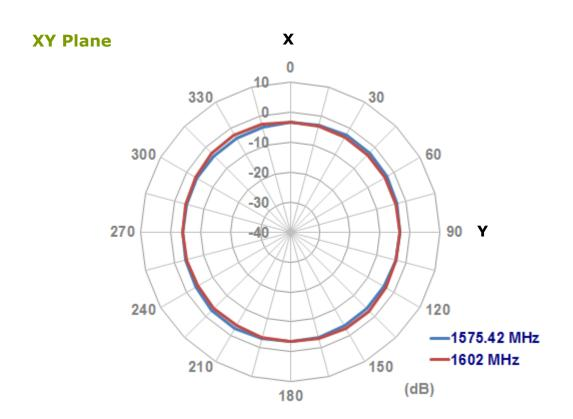


4. Antenna Radiation Pattern

4.1 Measurement Setup

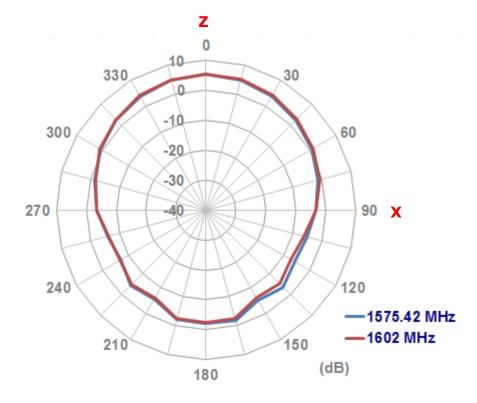


4.2 2D Radiation Pattern

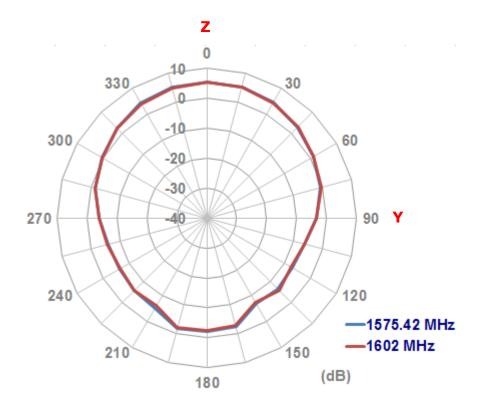




XZ Plane

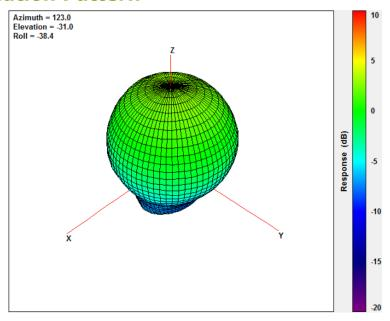


YZ Plane

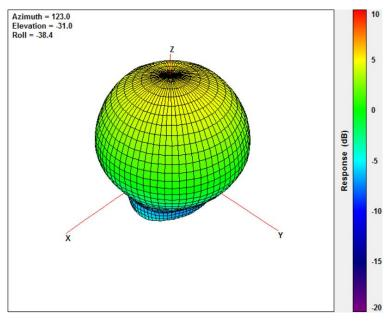




4.3 3D Radiation Pattern



@1575.42MHz

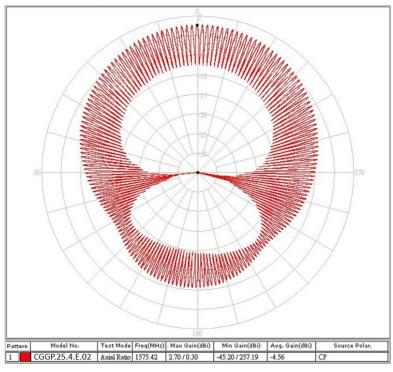


@1575.42MHz

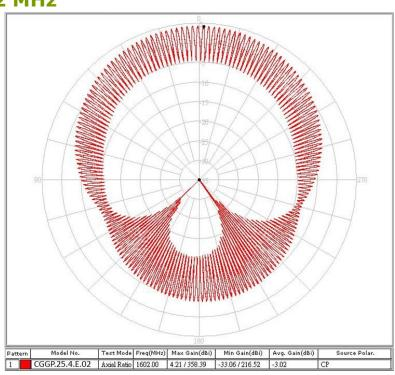


5. Axial Ratio

5.1 1575.42 MHz



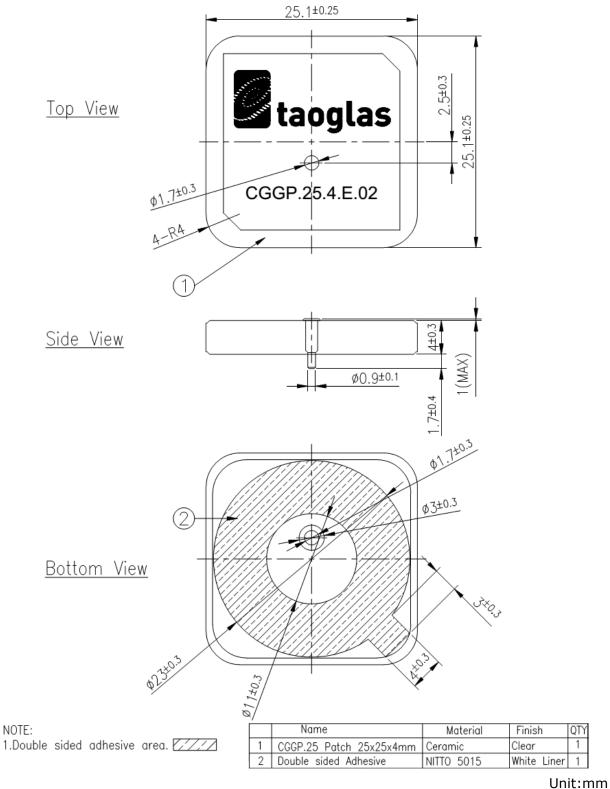
5.2 1602 MHz





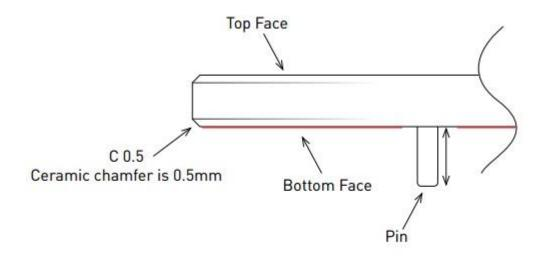
6. Mechanical Drawing

NOTE:





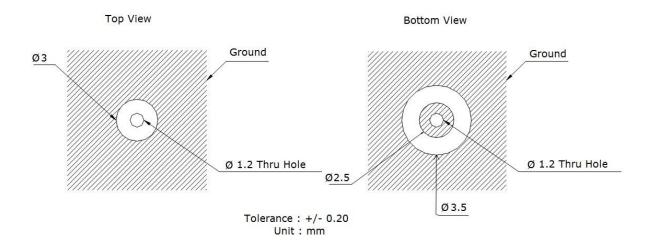
6.1. Adhesive Thickness



Red Line shows the adhesive without Liner - thickness 0.08~0.1mm

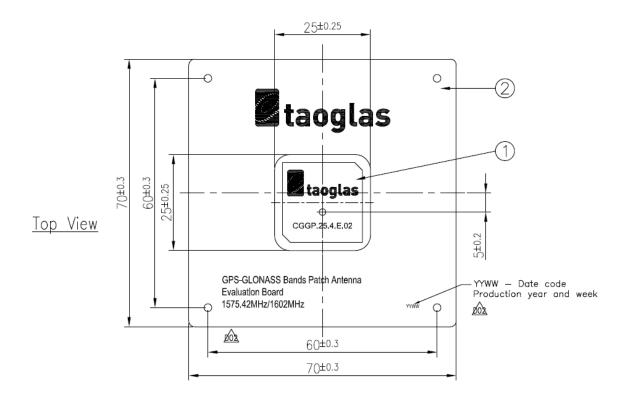


7. PCB Footprint Recommendation

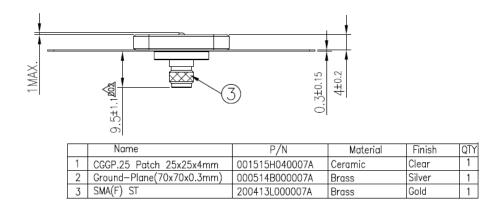




8. Evaluation Board (CGGPD.25.H)




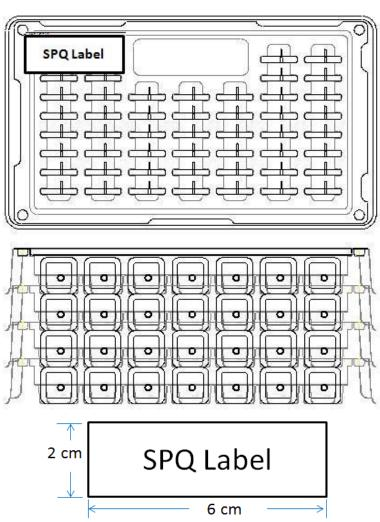
Side View





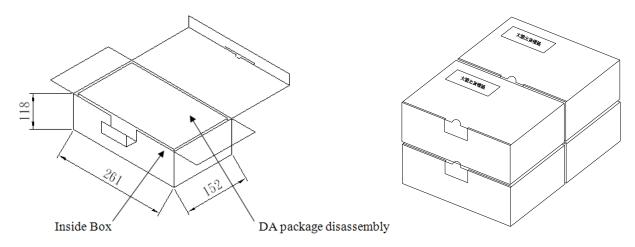
9. Packaging



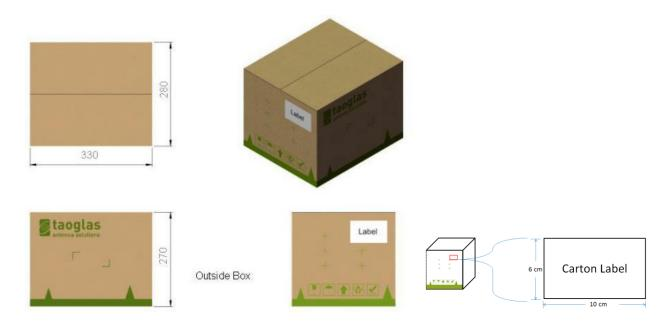




200 Units / Inside Carton (261*152*118mm)



800 Units / Outside Carton (330*280*270mm) Total Weight :9.3 kg



Taoglas makes no warranties based on the accuracy or completeness of the contents of this document and reserves the right to make changes to specifications and product descriptions at any time without notice. Taoglas reserves all rights to this document and the information contained herein.

Reproduction, use or disclosure to third parties without express permission is strictly prohibited.

Copyright © Taoglas Ltd.